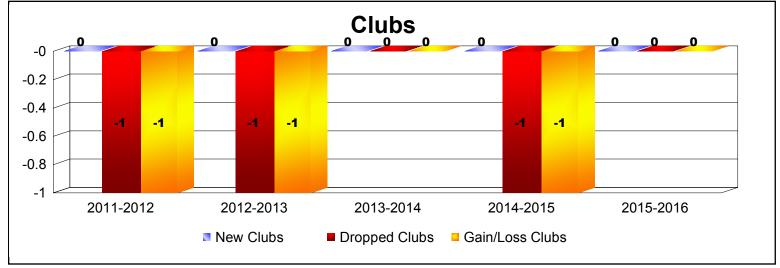
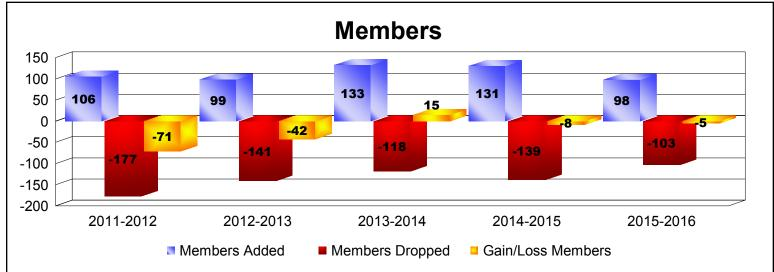
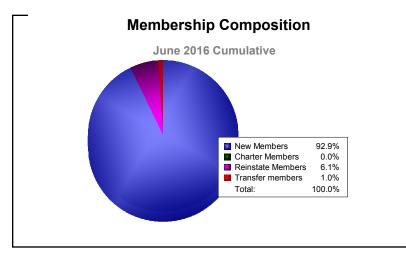
District 3 K

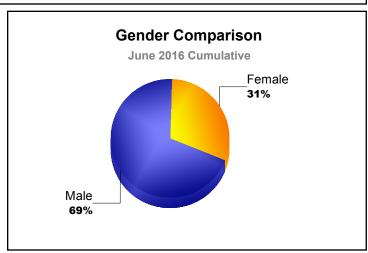
As of June 2016 Cumulative

Year	New Clubs	Dropped Clubs	Gain/ Loss Clubs	New Members	Charter Members	Reinstate Members	Transfer Members	Total Member Added	Total Members Dropped	Gain/ Loss Members
2011-2012	0	-1	-1	98	0	4	4	106	-177	-71
2012-2013	0	-1	-1	90	0	4	5	99	-141	-42
2013-2014	0	0	0	120	1	9	3	133	-118	15
2014-2015	0	-1	-1	122	0	7	2	131	-139	-8
2015-2016	0	0	0	91	0	6	1	98	-103	-5
Average	0	-1	-1	104	0	6	3	113	-136	-22









MBR0065 Page 1 of 1 9/15/2016 10:45:45AM